

# MSD 200 S5

200W HID discharge lamp with reflector



### **Description:**

Discharge lamp for professional lighting compatible to PHILIPS MSD Platinum 5R (189W) and OSRAM Sirius HRI 190W.

Modern HID technology using extra short light arc for highest light output on most compact size.

Special design to prevent projection hot spots by evenly light distribution.

Elliptic mirror reflector from glass for best light reflection.

High color temperature specially for the needs of the show technology.

### **Top Features:**

- Long life time with constant light quality (3000h)
- 100% compatible to PHILIPS Platinum MSD 5R and OSRAM SIRIUS HRI 190W
- · high light efficiency with 8100 Lumen and 8000 Kelvin light temperature
- compatible with all main lighting fixtures
- 3 month manufacturers warranty

### **Features:**

Wattage: 200WArc gap: 0,9mm

Dimensions: 51x51x61mmLumen Output: 8100 Lm

Color Temperature: 8000 Kelvin (K)

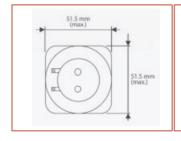
burning position: any

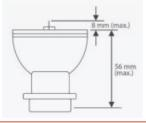
color rendering index (CRI): 76 RaAverage life time (h): 3000 hours


Voltage: 75VWD: 34,5mmWarranty: 3 Month

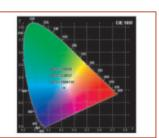
## Compatibility:

- PHILIPS MSD Platinum 5R (189W)
- OSRAM SIRIUS HRI 190W











#### Fits also these units:

- Acme XP-5R BEAM
- Acme XP-5R BEAM II
- ADJ Vizi Beam 5R
- ADJ Vizi Beam 5RX
- ADJ Vizi Spot 5R
- ADJ Vizi Spot 5RX
- ADJ Ninia 5RX
- BriteQ BTX-Beam 5R
- Clav Paky Sharpy
- CSI Starway ServoBeam 5R MK2
- Contest Evora-FLEX5R
- DTS Jack
- Ehrgeiz Cobalt Plus 5R
- Ehrgeiz Cobalt Plus Beam 5R
- Elation Platinum Beam 5R Extreme

- Elation Platinum Beam 5R PRO
- Elation Platinum Spot 5R WH
- Elation Platinum Beam 5R
- Elumen8 5RE Beam
- Eurolite TMH-XB-200 Moving Beam
- Eurolite BE-200 Barrel Effect for 5R
- FutureLight PLS-5R Moving-Head
- FutureLight PLB-5R Moving-Head
- HQ Power Linio Beam Moving Head
- lightmaXX Shaft 5R Beam Moving Head
- Martin Rush MH 3 Beam
- PR-Lighting XR 200 Beam MKII
- Showtec Airstrike 43158
- Varytec Reactor PT R5
- Varytec Beam R5 Silent

This list is not complete. Please check compatibility of your lighting fixture before using the lamp.

#### **SAFETY INSTRUCTIONS**

- Please read these safety instructions carefully before operation of lamps and follow them
- BEFORE changing the lamp, let it cool down: Risk of Injury!
- BEFORE changing the lamp, disconnect unit from mains. Risk of electric shock!
- · Make sure the ballast is compatible. Non-compatibility may lead to damage of the fixture or overheating. Risk of fire!
- Check the voltage of the fixture is in accordance with the specifications of the lamp. Wrong voltage or frequency may cause damage to the lamp. Risk of fire!
- Make sure the lamp fits the socket and is locked. Insufficient electric contact can lead to high currents. Risk of fire!
- Remove defective lamps immediately from the fixture or disconnect the fixture from the mains. Operation with a defective lamp may damage the fixture.
- Close the fixture before using the lamp (also for testing). In case of an explosion of the lamp, you might be hurt when the case in open.
- · Don't stare directly into the lamp. The intense light can damage the retina and cause temporary or permanent blindness.
- Do not damage the glass envelope. Damage may cause the glass to break. It may cause flying splin ters by implosion. Risk of injury!
- Avoid fast temperature changes during operation, they can cause damage or implosion.
- · These discharge lamps emit strong UV-radiation which can damage eyes and skin. Only use these lamps with a UV-filter.
- Intense UV-Radiation can destroy colors or material. Use powerful lamps therefore only with a UV-filter.
- The bulb works with internal high pressure and temperatures up to 1000°C. Sudden break age of the lamp is possible. Protect hands, eyes, skin. Risk of injury!
- It is strongly recommended to change the lamp before the given end of life. A use of lamps till they go out may cause damage of the fixture. If lamps doesn't start correct or restarts during operation, if there are color shifts or discoloration inside the glass, if lamp is flickering, then it's time to change the lamp.
- · Only use ballasts with temperature fuse as in case of a permanent ignition it may come to an overheating of the ballast. Risk of fire!
- Many discharge lamps only ignite when they are cold. Please let the lamp cool down for 10-15 min before starting them again.
- Discharge lamps contain toxic mercury (Hg) which can leak when the lamp breaks. Do not breath the steam, don't touch the broken pieces with your hands. Leave the room and make sure it's well ventilated for at least 20 min before professional disposal of the broken pieces
- Some discharge lamps can contain low radioactive Krypton-Isotopes (Kr85). The radiation exposure is low (less than 0,01 Millisievert) and no risk to health.

#### Disposal:

At the end of the lifespan of the lamp, dispose it professionally and in an environmentally friendly manner. Disposal with household waste is prohibited. Please bring the lamps to a professional recycling station.

## Storage:

Store the lamp in dry conditions at temperatures between +5°C and +25°C. Permanent high temperature changes during storage can lead to weakening of the glass or the ceramic socket.

#### Installation

Do not touch the lamp with bare hands, as the grease on your skin may cause damage of the lamp. Use a lint-free cloth or cotton gloves to insert the lamp.







WEEE: DE 67664659